

City of San Jacinto

City Manager Update – October 2019

December 3, 2019

City Clerk's Office

Public Records Requests 2019 – YTD Through November 30, 2019

	JAN	FEB	MARCH	APRIL	MAY	JUNE	JULY	AUG	SEPT	ОСТ	NOV	DEPARTMENT TOTALS
CODES	3	1	0	0	0	2	5	1	0	0	1	13
BUILDING	5	3	3	4	6	9	4	10	9	8	3	64
PLANNING	1	3	5	3	2	2	1	1	2	0	0	20
FINANCE	5	3	6	2	3	4	1	2	3	1	3	33
HR	0	1	1	0	1	0	0	0	1	0	0	4
IT	0	0	0	0	1	0	1	0	0	0		2
CITY COUNCIL	0	0	0	0	0	1	0	1	0	0	1	3
PUBLIC	0	0	0	0	0	0	0	0	1	0	0	1
MONTHLY TOTALS	14	11	15	9	13	18	12	15	16	9	8	140

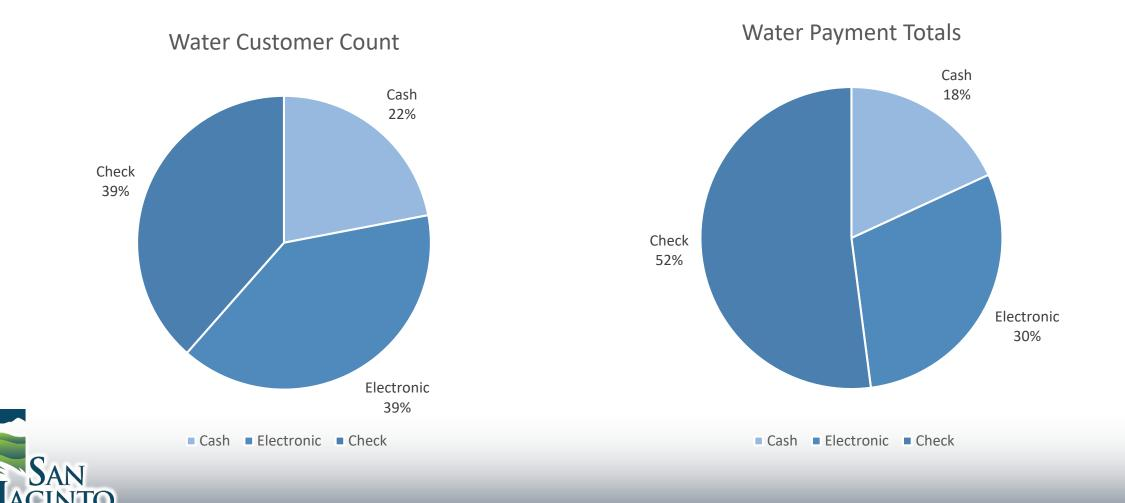


Water Billing Overview

Invoices Mailed	4,139
Payments Received	\$430,752.25
Work Orders Processed	212
New Services	50
Closed Accounts	34

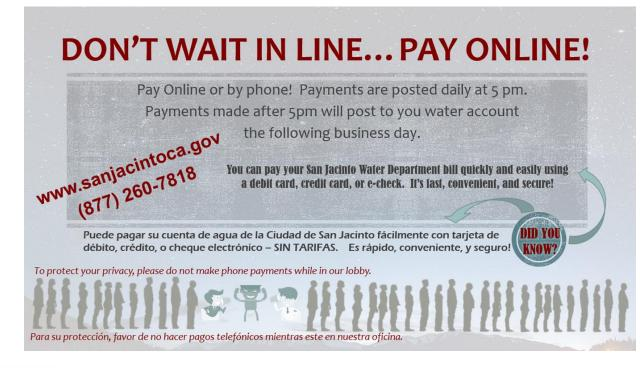


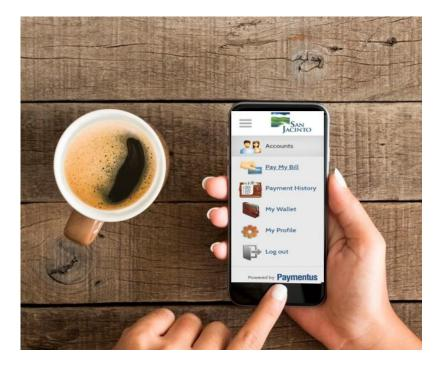
Staff continues to encourage online payments. Statistics show a steady increase in the number of customers paying by electronic methods



More Ways to Pay

The City now accepts electronic payments for business license renewals and permits. For more information, please visit the *Business License* and *Building & Safety* page on the City's website.

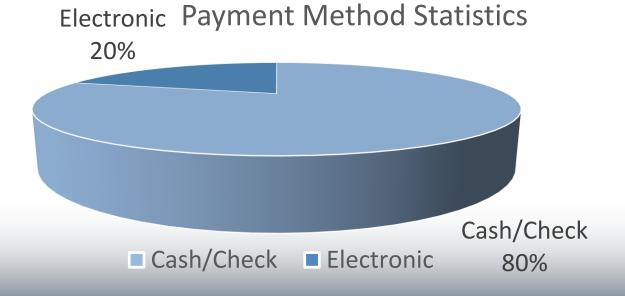






Business License Activity

Business License Activ		
Total Active Business Licenses	2,537	2020 Business
New In-Town Licenses	18	License Renewal
New Out-of-Town Licenses	20	mailed in Novo
2020 Renewals Mailed	2,550	November!





Community Development Department Overview

	August 2019	September 2019	October 2019	YTD	2018 Totals
Phone Calls	1306	1,201	1232	10,215	15,897
Counter Visits	717	723	796	6,433	7,197
Total Customer Contacts	2,023	1,924	2,028	16,648	23,094



Planning Division

	October 2019	YTD	2018 Totals
Entitlements Submitted	15	48	51
Projects Approved	1	34	72
Over the Counter (Temporary Use Permit, Special Event Permit, Home Occupation Permit)	7	87	75



Planning Division









Building & Safety Division

	September 2019	October 2019	YTD	2018 Totals
Building Inspections	411	370	3,356	4,356
Permits Issued	130	98	821	930
Permits Applied For	159	109	1,043	1,255
Private Investment	\$4.326	\$4.392	\$30.29M	\$64.255M

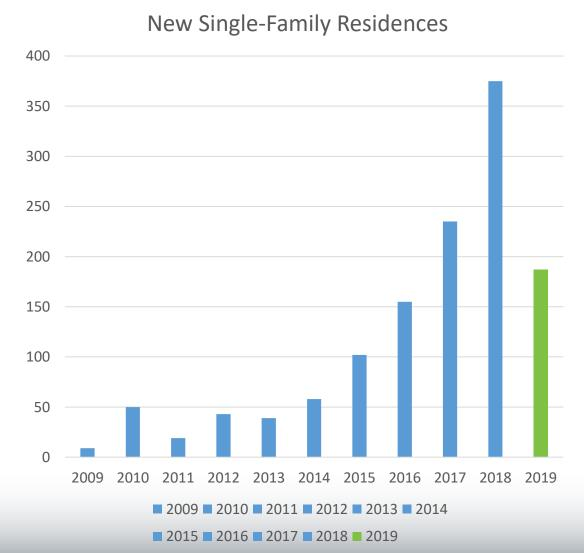


Building & Safety Division

New Single-Fan	nily Residences		
2019	187	ן	
2018	375		952
2017	235	ľ	/52
2016	155	J	
2015	102	1	
2014	58		
2013	39		311
2012	43	ľ	511
2011	19		
2010	50	J	



*As of November 27, 2019





Richmond American Homes Seasons at Potter Ranch Framing Stage for Model Homes





Signature Homes Residential Finals





Sonic | 7-11 | Soapy Joe's Rough Grading









Dollar Tree Setting Forms for Foundation





DR Horton – Palisades Ranch Residential Finals







KB Home – The Cove Grading for Tract 30036





Code Enforcement Division

	August 2019	September 2019	October 2019	YTD
Notice of Violations Issued	623	724	697	6,167
Citations Issued	103	82	64	920
Proactive Activities	823	846	699	7,238
New Inspections	145	122	151	1,375
Re-check Inspections	734	593	602	6,109
Cases Closed	471	378	379	3,972



Inoperative Vehicle Removal







Weed Abatement





Junk, Trash, & Furniture Removal







Trailer Storage







Inoperative Vehicle & Unpermitted Parking







San JACINTO

Call Breakdown						
	June	Aug	Nov			
Com Fire / Haz Mat	1/0	0/0	0 / 1			
Vehicle Fire	0	2	4			
False Alarm	27	19	30			
Medical	457	433	446			
Other Fire / Other Misc.	4 / 4	2/7	5 / 14			
Public Service Asst.	24	11	22			
Residential fire	1	3	0			
Rescue	1	1	2			
Ringing Alarm / Standby	2/4	4 / 6	2 / 5			
Traffic Collision	28	38	39			
Wildland Fire	2	5	0			
Total Calls	555	530	570			