

City of San Jacinto

October 2020

City Manager Update – November 17, 2020

Community Development Department Overview

	August 2020	September 2020	October 2020	YTD	2019 Totals
Phone Calls	1,738	1,720	1,588	14,658	11,167
Counter Visits	**	**	**	1,908	6,826
Total Customer Contacts	1,738	1,720	1,588	16,566	17,993

^{**}No Counter visits due to City Hall Closure in response to COVID-19



Planning Division

	September 2020	2020 Totals	2019 Totals
Entitlements Submitted	5	63	54
Projects Approved	12	58	47
Over the Counter (Temporary Use Permit, Special Event Permit, Home Occupation Permit)	10	65 **	96

^{**} No Special Event or Large Family Daycare Permits have been received due to COVID-19



Planning Division









Planning Division



PACIFIC MOSAICO



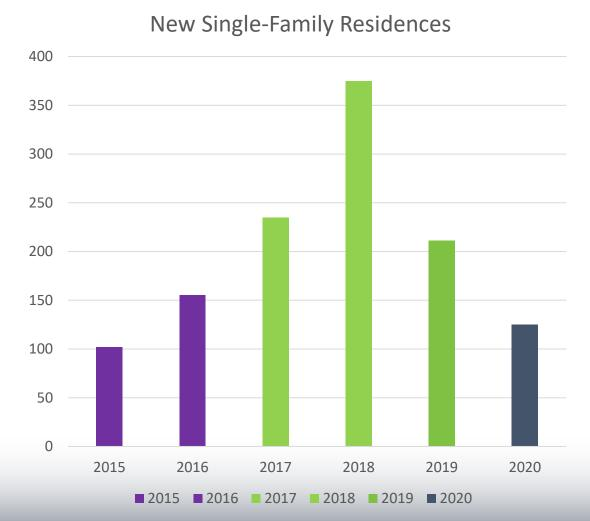
Building & Safety Division

	August 2020	September 2020	October 2020	2020 YTD	2019 Totals
Building Inspections	302	419	323	3,155	3,642
Permits Issued	117	122	126	880	860
Permits Applied For	154	43	167	1,061	1,094
Private Investment	\$3.633	\$6.884M	\$6.173M	\$29.247M	\$33.916M



Building & Safety Division


New Single-Family Residences				
2020	125*			
2019	211			
2018	375			
2017	235			
2016	155			
2015	102			





7-Eleven Sanderson Drywall & Lath Inspection








AutoZone Final Lift & Structural Steel Inspection







Residential - Patio Installation







Signature Homes – Phase 23 Framing Stage







Code Enforcement Division

	August 2020	September 2020	October 2020	2020 YTD	2019 Totals	2018 Totals
Notice of Violation Issued	596	491	628	5,588	7,069	7,081
Citations Issued	44	26	44	517	1,068	994
Proactive Activities	569	596	669	6,094	8,451	8,613
New Inspections	146	159	132	1,293	1,624	1,618
Re-Check Inspections	577	591	504	5,350	6,981	7,078
Cases Closed	352	401	325	3,391	4,564	4,452
Totals	2,284	2,264	2,302	22,233	29,757	29,836



Graffiti Removal







Weed Abatement







Property Maintenance







Inoperative Vehicle Removal







Public Utilities - Streets Division

Asphalt Patching Material Purchased

Year to Date

78.46 tons







Contractor repaved sections of Cottonwood Ave at San Remo Ave







Relocated wheel stops away from the building and wall at the Police Station



Public Utilities – Parks Division/Graffiti Removal

Month	Locations
All 2019	656
First six months of 2020	339
July	96
August	49
September	67
October	65
Total	616







Public Utilities - Parks Division





Homeless debris on Shaver Street and behind Rancho Park Ballfield







Repaired backflow and installed safety cage at Mistletoe Park





Removed debris from traffic accident at Meadowbrook II frontage

Public Utilities - Storm Water Division

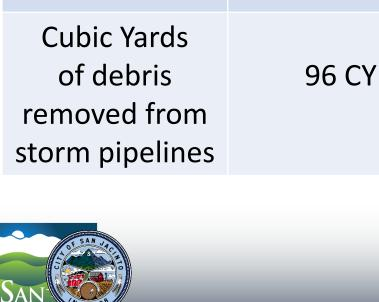
Clearing and videoing 58 catch basins before it rains

Jetting & Debris Report – OCTOBER 2020

Linear Feet hydro-jetted

ACINTO

984 LF















Ramona Blvd & State St

Public Utilities – Water Division

OCTOBER 2020				
Meter Leaks	75			
Meter Readings	4321			
Meters Repaired	32			
Meters Replaced	21			
Valve Turnings	100			
Responded to Dig Alerts	126			







Service line leak on Mistletoe Avenue repaired








Main line leak on Hewitt Street repaired



Public Utilities ~ Waste Water Division

OCTOBER 2020				
Miles of sewer lines cleaned	12.15			
Miles of sewer lines videoed & inspected	1.35			





City Manager's Office – Social Media Reach

Weekly FBLive 3/19 – 11/16	Reach	Engage	Comment	Share	View	Total Interactions
37@SJ Live	202,467	35,759	1,309	665	94,716	334,917
12@3ThingsTh	47,244	4,682	208	127	17,357	69,617
TOTALS (49)	249,711	40,441	1,517	792	112,073	404,534

Social Media Platform Goals

Connect community to City Hall
Provide positive messaging
Provide development, project, & program content

